SPECIFICATION SHEET

Brookfield Slim 900mm, 2 Drawer Floor Vanity



Features

- Floorstanding
- Full Extension Soft Close Drawers
- Negative detail finger pull
- Laminate Woodgrain & Solid Colours on MR Board
- Dimensions: H850 x W900 x D350

Note: All measurements shown are in millimetres. Sizes are nominal.





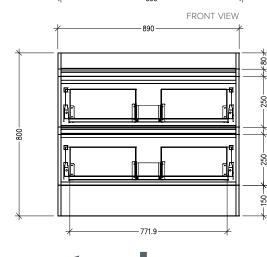
TOP VIEW

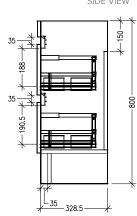
Technical Details

345

BATHROOMWARE DESIGN INNOVATI

B90 FRONT VIEW SIDE VIEW





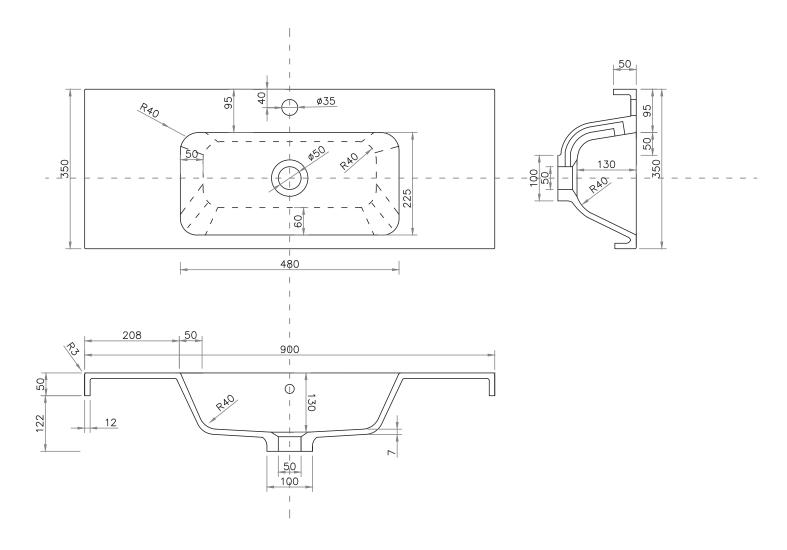


SPECIFICATION SHEET

Brookfield Slim 900mm Basin

StoneCast 900 Basin

H50 X W900 X D350





Head Office: 281 Heads Road, Wanganui Auckland Office: 525 Great South Road, Penrose, Auckland 06 349 0194 | 0800 728 662 www.newtech.co.nz