SPECIFICATION SHEET

Brookfield 1500mm 4 Drawer Double Basin Wall Vanity

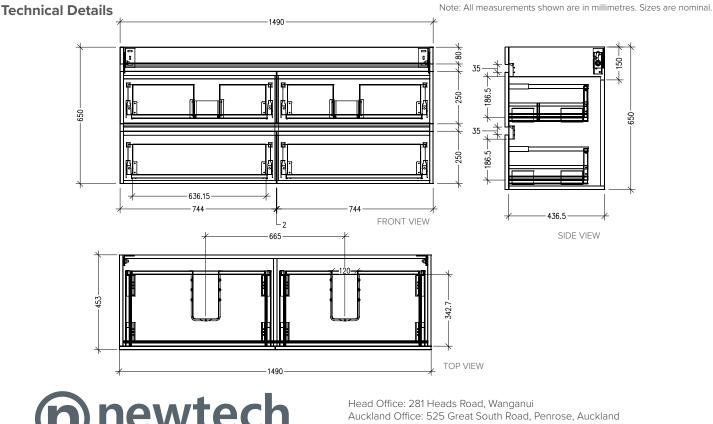


BATHROOMWARE DESIGN INNOVATI

Features

- Wall Hung
- 4 Drawers
- Double Basin
- Laminate Woodgrain & Solid Colours on MR Board
- Dimensions: H670 x W1500 x D465
- Plumbing provision has been allowed for with a 60mm space behind lower drawers. Note lower drawers DO NOT have a plumbing cutout and are designed to offer full storage space





Auckland Office: 525 Great South Road, Penrose, Au 06 349 0194 | 0800 728 662 www.newtech.co.nz

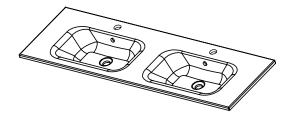
SPECIFICATION SHEET

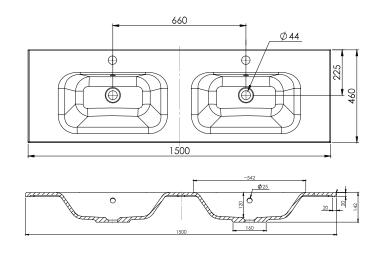
1500mm Double Basin Options

Via

StoneCast with overflow Double Basin Option Gloss White - VIA Matte White - VIAMW

W1500 x D460 x H20

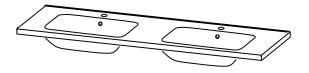


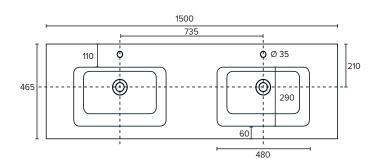



Ari

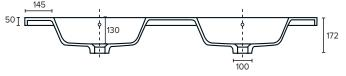
StoneCast with overflow Double Basin Option Gloss White - VA

W1500 x D465 x H50











Head Office: 281 Heads Road, Wanganui Auckland Office: 525 Great South Road, Penrose, Auckland 06 349 0194 | 0800 728 662 www.newtech.co.nz